

# City of Red Wing

2022 Benefit Guide



## pick the best benefits for you and your family

The City of Red Wing strives to provide you and your family with a comprehensive and valuable benefits package. We want to make sure you are getting the most out of our benefits—that is why we have put together this Benefit Guide.

This guide will outline all the different benefits offered, so you can identify which offerings are best for you and your family. If you have questions about any of the benefits mentioned in this guide, please contact Administrative Services.

#### table of contents

contacts	2
medical and dental insurance rate sheet	
eligibility	5
health insurance	
wellness programs	10
employee assistance program	13
Well@Work Clinic	14
health saving account	15
VEBA 2022	16
HSA/VEBA contributions	18
FSA (2022)	19
dental insurance	20
vision insurance – base plan	21
vision insurance – buy up	22
fe insurance	23
voluntary life insurance	24
ong term disability	26
worksite benefits	27
financial wellness	28

The information in this Benefit Guide is presented for illustrative purposes and is based on information provided by the employer. The text contained in this guide was taken from various summary plan descriptions and benefit information. While every effort was taken to accurately report your benefits, discrepancies or errors are always possible. In case of discrepancy between the guide and actual plan documents, the actual plan documents will prevail. All information is confidential, pursuant to the Health Insurance Portability and Accountability Act of 1996. If you have any questions about the guide, please contact Administrative Services.

### contacts

#### Medical | Blue Cross Blue Shield

Customer Service: 888.279.4210
Network: Open Access

**Limited Access** 

Website: www.bluecrossmn.com

#### **Vision | The Standard**

Customer Service: 800.877.7195
Network: VSP Choice
Policy Number: 759137

Website: www.vsp.com

#### Long Term Disability | The Standard

Customer Service: 800.368.1135 Policy Number: 759137

Website: www.standard.com

#### HSA, FSA, DCA | Clarity Benefit Solutions

**Customer Service:** 888.423.6359

Website: www.claritybenefitsolutions.com

#### **Administrative Services**

Laura Blair, Administrative Services Director

Phone: 651.385.3699

E-Mail: laura.blair@ci.red-wing. mn.us

Jewel Thurman, Human Resources Manager

Phone: 651.385.3614

E-Mail: jewel.thurman@ci.red-wing.mn.us

#### Dental | MetLife

Customer Service: 1.800.942.0854
Network: Metlife Preferred

Policy Number: 5973803

Website: www.metlife.com

#### Life Insurance | The Standard

Customer Service: 800.628.8600

Policy Number: 759137

Website: www.standard.com

#### **VEBA** | Further

Customer Service: 800.859.2144

Policy Number: 021181

Website: www.hellofurther.com

#### Supplemental Policies | AFLAC

Customer Service: 1.800.992.3522
Website: www.aflac.com

Patti Schmidt, Human Resources Generalist

Phone: 651.385.3616

Email: patti.schmidt@ci.red-wing.mn.us

**Jackie Carlstrom, Human Resources Specialist** 

Phone: 651-385.3698

E-Mail: jackie.carlstrom@ci.red-wing.mn.us

#### Your intellicents Consulting Team



Lynn Kermes, AIF®, CRPS® Senior Consultant lynn.kermes@intellicents.com 1-800-880-4015 507-377-2919



Logan Tufte
Relationship Manager
logan.tufte@intellicents.com
1-800-880-4015
507-377-2919

## 2022 Medical and Dental Insurance Rate Sheet Open Access Network

Bi-Monthly deductions occur on 1st and 2nd Paycheck of the month	EE Cost (Bi-Monthly)	EE Cost (Monthly)	EE Cost (Annual)	Employer Monthly Cost	Employer Annual Cost	Gross Monthly Premium	Gross Annual Premium
Green Medical Plan VEBA Open Access							
<b>Single Coverage</b> \$1500 Deductible; Annual City VEBA Contribution \$750	\$40.58	\$81.16	\$973.92	\$1,085.75	\$13,029.00	\$1,166.91	\$14,002.92
Family Coverage \$3000 Deductible; Annual City VEBA Contribution \$1500	\$156.08	\$312.16	\$3,745.92	\$2,525.68	\$30,308.16	\$2,837.84	\$34,054.08
Yellow Medical Plan HSA Compatible Open Access							
<b>Single Coverage</b> \$3500 Deductible; Annual City VEBA or HSA Contribution \$1750	\$36.14	\$72.28	\$867.36	\$968.59	\$11,623.08	\$1,040.87	\$12,490.44
Family Coverage \$7000 Deductible; Annual City VEBA or HSA Contribution \$3500	\$139.02	\$278.03	\$3,336.36	\$2,249.53	\$26,994.36	\$2,527.56	\$30,330.72
Purple Medical Plan HSA Compatible Open Access							
Includes City Paid AFLAC Accident Plan							
<b>Single Coverage</b> 6350 Deductible; Annual City VEBA or HSA Contribution \$2625	\$32.10	\$64.20	\$770.40	\$866.18	\$10,394.16	\$930.38	\$11,164.56
<b>Family Coverage</b> \$12,700 Deductible; Annual City VEBA or HSA Contribution \$5250	\$123.42	\$246.84	\$2,962.08	\$1,997.23	\$23,966.76	\$2,244.07	\$26,928.84

Rates do NOT include Wellness Incentive of \$15 per month, per participating employee and spouse.

Free annual eye exam through the medical plan and \$150 vision benefit through the Standard. A buy-up option for additional vision benefits is available.

Dental Insurance	EE Cost (Bi-Monthly)	EE Cost (Monthly)	EE Cost (Annual)	Employer Monthly Cost	Employer Annual Cost	Gross Monthly Premium	Gross Annual Premium
Single Coverage	\$4.14	\$8.28	\$99.36	\$24.86	\$298.32	\$33.14	\$397.68
Single +1 Coverage	\$8.08	\$16.16	\$193.92	\$48.43	\$581.16	\$64.59	\$775.08
Family Coverage	\$12.78	\$25.56	\$306.72	\$76.73	\$920.76	\$102.29	\$1,227.48

## 2022 Medical and Dental Insurance Rate Sheet Limited Access Network

Bi-Monthly deductions occur on 1st and 2nd Paycheck of the month	EE Cost (Bi- Monthly)	EE Cost (Monthly)	EE Cost (Annual)	Employer Monthly Cost	Employer Annual Cost	Total Monthly Premium Rate	Total Annual Premium Rate
Green Medical Plan VEBA Limited Access							
Single Coverage \$1500 Deductible; Annual City VEBA Contribution \$1250	\$33.70	\$67.40	\$808.80	\$903.73	\$10,844.76	\$971.13	\$11,653.56
Family Coverage \$3000 Deductible; Annual City VEBA Contribution \$2500	\$129.58	\$259.16	\$3,109.92	\$2,096.71	\$25,160.52	\$2,355.87	\$28,270.44
Yellow Medical Plan HSA Compatible Limited Access							
<b>Single Coverage</b> \$3500 Deductible; Annual City VEBA or HSA Contribution \$2250	\$30.22	\$60.44	\$725.28	\$811.85	\$9,742.20	\$872.29	\$10,467.48
<b>Family Coverage</b> \$7000 Deductible; Annual City VEBA or HSA Contribution \$4500	\$116.20	\$232.40	\$2,788.80	\$1,880.14	\$22,561.68	\$2,112.54	\$25,350.48
Purple Medical Plan HSA Compatible Limited Access							
Includes City Paid AFLAC Accident Plan							
<b>Single Coverage</b> \$6350 Deductible; Annual City VEBA or HSA Contribution \$3125	\$27.18	\$54.36	\$652.32	\$736.44	\$8,837.28	\$790.80	\$9,489.60
Family Coverage \$12,700 Deductible; Annual City VEBA or HSA Contribution \$6250	\$104.52	\$209.04	\$2,508.48	\$1,691.39	\$20,296.68	\$1,900.43	\$22,805.16

Rates do NOT include Wellness Incentive of \$15 per month, per participating employee and spouse.

Free annual eye exam through the medical plan and \$150 vision benefit through the Standard. A buy-up option for additional vision benefits is available.

Dental Insurance	EE Cost (Bi- Monthly)	EE Cost (Monthly)	EE Cost (Annual)	Employer Monthly Cost	Employer Annual Cost	Gross Monthly Premium	Gross Annual Premium
Single Coverage	\$4.14	\$8.28	\$99.36	\$24.86	\$298.32	\$33.14	\$397.68
Single +1 Coverage	\$8.08	\$16.16	\$193.92	\$48.43	\$581.16	\$64.59	\$775.08
Family Coverage	\$12.78	\$25.56	\$306.72	\$76.73	\$920.76	\$102.29	\$1,227.48



#### When does an employee's coverage start?

#### 1st of the Month following date of hire.

Regular employees are eligible to participate in the City of Red Wing Benefit Plans the 1st of the month following date of hire. Regular employees working 20-29 hours per week are eligible for City Paid Life and Long Term Disability, FSA and voluntary life benefits. If you decline to participate in a benefit during this time you will not be able to join until the next open enrollment period.

#### When can an employee make plan changes?

#### Mid-Year Changes

Outside of open enrollment employees may generally not change benefit selections unless they experience a life event which affects their benefit coverages. Below is a table of the types of events that qualify employees to make changes mid-year.

Qualifying Event Type	Examples
	Marriage
Change in employee's legal marital status	Death of spouse
Change in employee's legal marital status	Divorce
	Legal separation and annulment
	Birth
Change in number of dependents	Death
	Adoption and placement for adoption
	Termination
Change in employment status of employee, employee's spouse, or employee's dependent	Commencement of employment
	Commencement of or return from an unpaid
	leave of absence

If you or your dependents experience any of the above qualifying events, please notify you HR team immediately if you intend to make benefit plan changes. **Changes must be made within 30 days of the event occurrence**. If not made within 30 days employees will have to wait for the next Open Enrollment window to occur.

#### Who can be covered?

The following chart illustrates the limits of who may be covered under each of The City of Red Wing Benefit offerings:

	Employee	Spouse	Children
Medical	Yes	Yes	Until Age 26
Dental	Yes	Yes	Until Age 26
Vision	Yes	Yes	Until Age 26
Base Life Insurance	Yes	No	No
Voluntary Life Insurance	Yes	Yes	Until Age 25
Long-Term Disability	Yes	No	No
AFLAC	Yes	Yes	Yes

## health insurance

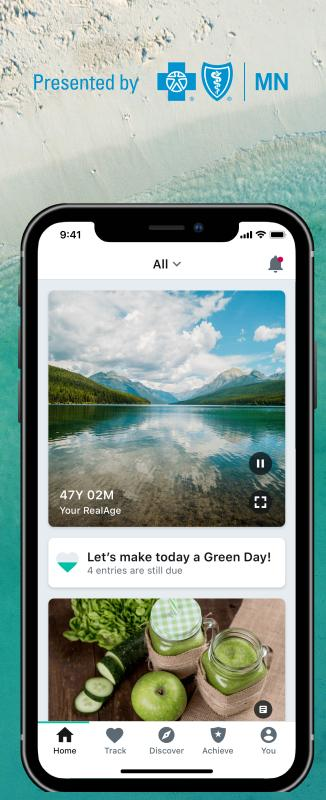
BlueCross BlueShield Minnesota	Green Plan
Deductible	
Individual	\$1,500
Family	\$3,000
Coinsurance (Member Pays)	10%
Out-of-Pocket Maximum	
Individual	\$2,000
Family	\$4,000
After Deductible is Met (Member Cost)	
Hospitilization	10% After Deductible
Emergency Room	10% After Deductible
Urgent Care	10% After Deductible
Office Visit	10% After Deductible
Specialist Visit	10% After Deductible
Preventative Care	No Charge
Prescription Drugs	
Preferred Brand Drugs	<b>Retail:</b> 10% Coinsurance to \$50 maximum copay <b>Mail Order:</b> 10% Coinsurance to \$100 maximum copay
Non-Preferred Brand Drugs	<b>Retail:</b> 15% Coinsurance to \$65 maximum copay <b>Mail Order:</b> 15% Coinsurance to \$130 maximum copay
Specialty Drugs	Preferred: 20% Coinsurance to \$200 maximum copay Non-Preferred: 40% Coinsurance

## health insurance

BlueCross BlueShield Minnesota	Yellow Plan  In-Network
Deductible	
Individual	\$3,500
Family	\$7,000
Coinsurance (Member Pays)	0%
Out-of-Pocket Maximum	
Individual	\$3,500
Family	\$7,000
After Deductible is Met (Member Cost)	
Hospitilization	0% After Deductible
Emergency Room	0% After Deductible
Urgent Care	0% After Deductible
Office Visit	0% After Deductible
Specialist Visit	0% After Deductible
Preventative Care	No Charge
Prescription Drugs	
Preferred Brand Drugs	Retail:  0% Coinsurance after deductible  Mail Order:  0% Coinsurance after deductible  Preventative:  No Charge
Non-Preferred Brand Drugs	Retail:  0% Coinsurance after deductible  Mail Order:  0% Coinsurance after deductible  Preventative:  Does Not Apply
Specialty Drugs	Preferred: 0% Coinsurance after deductible Non-Preferred: 0% Coinsurance after deductible

## health insurance

Plus Cross	Purple Plan
BlueCross	Includes City paid
<b>BlueShield</b>	Aflac accident policy at same
Minnesota	coverage tier (single or family)
	In-Network
Deductible	
Individual	\$6,350
Family	\$12,700
Coinsurance (Member Pays)	0%
Out-of-Pocket Maximum	
Individual	\$6,350
Family	\$12,700
After Deductible is Met (Member Cost)	
Hospitilization	0% After Deductible
Emergency Room	0% After Deductible
Urgent Care	0% After Deductible
Office Visit	0% After Deductible
Specialist Visit	0% After Deductible
Preventative Care	No Charge
Prescription Drugs	
	Retail:
	0% Coinsurance after deductible
	Mail Order:
Preferred Brand Drugs	0% Coinsurance after deductible
	Preventative:
	No Charge
	Retail:
	0% Coinsurance after deductible
	Mail Order:
Non-Preferred Brand Drugs	0% Coinsurance after deductible
	Preventative:
	Does Not Apply
	Preferred:
	0% Coinsurance after deductible
Specialty Drugs	Non-Preferred:
	0% Coinsurance after deductible



Fitness Incentive Program rewards 20 points/dollars per month (2 members per plan) if track an average of 7,500 steps per day for 21 of 30 days.

RealAge® is a registered mark of Sharecare, an independent company providing a health and wellness engagement platform. Offerings subject to change.

Blue Cross® and Blue Shield® of Minnesota and Blue Plus® are nonprofit independent licensees of the Blue Cross and Blue Shield Association.

It's time to meet the healthier YOU!

Blue Cross® and Blue Shield® of Minnesota is working with Sharecare to help you reach your health goals. Sharecare gives you a personalized health profile, tips for reaching your goals and a dashboard that shows you when you're in the green with your goals.

Take advantage of Sharecare's tools and resources to help you manage your well-being.

#### **TO GET STARTED:**

- 1. Visit bluecrossmn.sharecare.com.
- 2. Sign in or sign up!

Already have an existing Sharecare account? Sign in with your existing Sharecare username and password.

**New to Sharecare?** Follow the prompts to create a new account.

*Verify your eligibility.* Enter your identifying information as requested.

3. Download the App.





**4.** Take your RealAge® Test to find out how old your body is compared to your calendar age.

Before downloading the app, you must register for Sharecare at **bluecrossmn.sharecare.com** in order to unlock the full benefits of the Blue Cross member experience.

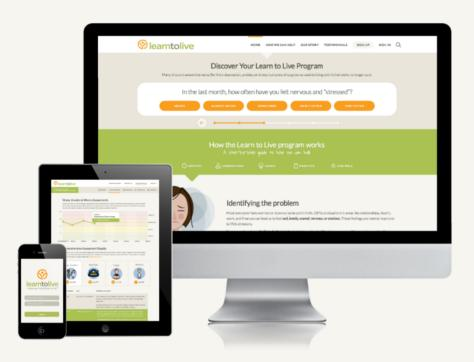
Have Questions? Call the number on the back of your Blue Cross member ID card or visit **support.you.sharecare.com**.





## Does your well-being need a boost?

Meet @learntolive



proven, online programs

Stress
Depression
Social Anxiety
Insomnia
Substance Use

- Access anywhere, anytime
- No cost to employees
- Optional personal coach
- Available to all employees and family members (13 and older) on the BCBS health plan

Look for more on key behavioral health topics in the months ahead.

take a confidential assessment today at














Omada<sup>®</sup> is a personalized program designed to help you reach your health goals, whether that's losing weight or improving your overall health. You'll get a dedicated health coach and the latest technology to support you in making lasting changes that fit your life, one step at a time.

#### Eat healthier

Learn how to enjoy every meal, no deprivation required.

#### Move smarter

Discover easy ways to increase activity and boost your energy.

#### Overcome challenges

Gain skills that allow you to break barriers to change.

#### Strengthen habits

Zero in on what works for you, and find lasting motivation.

#### Improve your overall health

Make gradual changes to the way you eat, move, sleep, and manage stress.

#### More good news:

If you or your adult family members are at risk for type 2 diabetes or heart disease, and enrolled in our Blue Cross® and Blue Shield® of Minnesota health plan, City of Red Wing will cover the Omada program as part of your health plan.

Take a few minutes to see if you're eligible:

#### omadahealth.com/corw





Personalized program



Professional health coach



Connected smart scale



Weekly online lessons



Online community





## Free support for your emotional wellbeing

#### YOUR FIRST CALL FOR HELP

The Employee Assistance Program (EAP) is a free and confidential short-term counseling, information, and referral service for you and your family. It is designed to help you during challenging times — like issues at work or the death of a loved one — when a little outside support can make a huge difference.

#### CARING PROFESSIONALS WHO LISTEN

Counseling is provided in person or over the phone with a licensed counselor who is dedicated to providing professional assistance and expertise in many areas. They deal exclusively in the kinds of personal issues that could come up in your day-to-day life.

#### SOME COMMON CONCERNS TO SEEK HELP FOR INCLUDE:

- Parenting concerns
- Work/life balance
- Family and marital concerns
- Domestic violence
- Relationship issues
- Child care
- Work issues
- Anxiety
- Depression
- Emotional distress
- Substance abuse and other addictions
- Illness and loss
- Financial difficulties
- Legal assistance
  - ...and more.

#### **ELIGIBILITY & LOCATIONS:**

Employees and their family members (ages 13 and up) are eligible for up to six free visits by phone, at one of our ten locations listed below or at one of our 60,000 nationwide counseling centers.\*

- Bloomington
- Burnsville
- Edina
- Forest Lake
- Maplewood
- Minneapolis
- Princeton
- Red Wing
- St. Paul
- Woodbury

#### WE TAKE YOUR PRIVACY SERIOUSLY

The Employee Assistance Program is confidential and it does not disclose any client information.

#### **CAREGIVER ASSURANCE**

Get a free one-hour care support consultation through our Caregiver Assurance program.

For more information, talk to your EAP counselor or visit **caregiverassurance.com**.

#### FOR MORE INFORMATION:

Visit fairview.org/EAP Passcode: cityofredwing

#### TO SCHEDULE AN APPOINTMENT:

Call 612-672-2195 or 800-CALL-EAP (toll-free)

\*Location availability may vary. Contact us to learn more about available locations.

### Well@Work

#### What is Well@Work?

- A clinic at work that treats many of the same things your regular primary care clinic does
- Staffed by Physician Assistant Melissa (Missy) Kluesner and Nurse Practitioner Tammy Karp

#### Where is it located?

Youth Outreach Building

#### Who can be seen there?

 Available to employees, retirees, and dependents 18 months and older that are enrolled in the City of Red Wing's medical plan

#### How much will it cost me?

- If you're on the VEBA plans, you can visit the Well@Work Clinic at no cost to you
- If you're on the HSA plans, you can visit the Well@Work Clinic and pay based on your health plan benefits. Costs will be applied to your deductible and out-of-pocket maximum

#### What can I be seen for at the Well@Work Clinic?

- Well@Work can diagnose and treat most routine needs, including:
  - Preventive care
  - Chronic condition management
  - o Cold & flu
  - Seasonal allergies
  - Sinus infections

- Strep throat
- o Ear infections
- Sprains
- Minor injuries
- Lab tests and more

#### Biometric Testing

 To qualify for the City of Red Wing wellness incentive new employees may schedule a biometric testing appointment at the Well@Work clinic mid-year. Following the initial screening all subsequent biometric screenings will be available during an annual testing window.

#### How can I make an appointment?

 Phone: 952-967-5475 (use phone for initial appointment setting)



• Online: healthpartners.com (can be used for all appointments after first)

## health saving account (2022)

A health savings account (HSA) is an individual account that you own, specifically for health care expenditures. It belongs to you and the money is yours to keep, even if you change jobs or retire. To participate in an HSA you must be enrolled in the Yellow or Purple Plan which are HSA eligible High Deductible Health Plans (HDHP).

#### Why an HSA?

#### 1. Contributions are not taxed

The money contributed to your HSA account is not taxed, allowing you to save on medical expenses.

#### 2. No "use it or lose it" conditions

Your HSA account and the money contained is yours, even if you retire or change jobs.

#### 3. Flexibility

HSA dollars can be used for a variety of medical expenses beyond traditional health plan coverage.

#### 4. Growth and Investment

Similar to retirement accounts, HSA dollars earn interest, allowing your balance to grow as you save. Accounts with high enough balances may also be invested, offering further growth opportunity. Contact your HSA provider for further information.

#### **HSA Contribution Limits**

HSA contributions are capped by the IRS each year and differ for individuals and families.

Individual Limit	\$3,650
Family Limit	\$7,300
Catch-up Contributions (Age 55+):	\$1,000

<sup>\*</sup>please see plan summary for full details.

#### Is an HSA right for me?

HSA accounts have many benefits but are not a one size fits all solution. Consider the following when reviewing your plan options:

- Frequency of high cost doctor's visits and chronic conditions
- Personal finances and other payroll deductions
- High Cost Prescription Drugs




Formerly SelectAccount®

## **VEBA**

## The Voluntary Employee Beneficiary Association Account

Welcome to your voluntary employee beneficiary association (VEBA) account. Further is one of the largest, most experienced and trusted VEBA administration partners in the nation. Everything you need is just a tap, click, call or swipe away.



#### Introducing the VEBA

A voluntary employee beneficiary account (VEBA) is a unique, tax-free health care savings plan funded entirely by your employer. It can pay for qualified medical expenses now or in the future, plus it can be used to pay health insurance premiums when you retire.

#### What you need to know about VEBAs



A VEBA account works with any health plan offered by your employer.



As soon as your employer funds the account, the money belongs to you.



You don't pay taxes on the account balance, interest earned or on qualified withdrawals.



VEBA funds can be used to pay for eligible medical expenses now or later, even in retirement.



Once retired, you can use VEBA funds to pay for health insurance premiums like COBRA or Medicare.



A VEBA account can be paired with an HSA and limited to dental and vision expenses, so that VEBA funds can be saved for future medical expenses.

## Pay for health care expenses and save for retirement tax-free

#### Heads up!

You can't use your VEBA for these:

- Current health insurance monthly premiums
- Expenses that aren't on the list of IRSqualified expenses

#### All systems go!

Use your VEBA for these:

- Medical expenses that your plan doesn't cover:
  - Out-of-pocket expenses until you reach your deductible
  - Copayments, coinsurance and prescription drugs
- Health insurance premiums like COBRA during transition or Medicare in retirement
- Certain health expenses that your plan may not cover such as dental and vision care



#### Select a VEBA at enrollment

- During open enrollment, select the VEBA with Further. Get connected when you receive your Further VISA® debit card and your Spending Account I.D. by mail.
- Go to hellofurther.com and register using your I.D and manage your account on line with the mobile app.

#### We're here for you

Talk with one of our specially trained VEBA customer service representatives.



1-800-859-2144

7 a.m. to 8 p.m. CST, Monday-Friday



hellofurther.com

## **HSA/VEBA** contributions

The City of Red Wing is pleased to contribute to employee HSA or VEBA accounts in 2022. The contribution amount is dependent on the plan type and network selected.

	Green Plan Open Access	Yellow Plan Open Access			Purple Plan Open Access				
	Employer contriubiton must go to VEBA because this plan is <u>not</u> HSA eligible.	Employee	can choo VEBA	se HSA or	Employee can choose HSA (				
		Employ	yer Cont	tribution					
	Employee does not have choice	Employee elects			Employee elects				
	VEBA	VEBA	or	HSA	VEBA	or	HSA		
	Annual Employer Contribution Amounts								
Individual	\$750	\$1,750			\$2,625				
Family	\$1,500		\$3,500			\$5,250			

Green Plan Limited Access	Yellow Plan Limited Access		Purple Plan Limited Access			
Employer contriubiton must go to VEBA because this plan is <u>not</u> HSA eligible.	Employee can choose HSA or VEBA		Employee can choose HSA or VEBA			
	Employer Contribution					
Employee does not have choice	Employee elects		Em	ployee ele	cts	
VEBA	VEBA	or	HSA	VEBA	or	HSA
Annual	Employer Contribution Amounts					
\$1,250	\$2,250		\$3,125			
\$2,500	\$4,500		\$6,250			

## FSA (2022)

#### what are the benefits of a Flexible Spending Account (FSA)?

- It saves you money. Allows you to put aside money tax-free that can be used for qualified medical expenses.
- It's a tax-saver. Since your taxable income is decreased by your contributions, you'll pay less in taxes
- It is flexible. You can use your FSA funds at any time, even if it's the beginning of the year.

There are two types of FSAs available to you through The City of Red Wing:

#### Traditional General-Purpose Health FSA

 The Traditional General-Purpose Health FSA allows for reimbursement of eligible medical, prescription, dental, and vision care expenses incurred during the benefit plan year

#### Dependent Care FSA

The *Dependent Care FSA* only allows for reimbursement of eligible daycare, childcare, or adult daycare expenses incurred during the benefit plan year

Health Flexible Spending Account 2022 Annual Limit at The City of Red Wing	\$2,750	
Traditional General-Purpose Health FSA Eligible Expenses include but are not limited to:	Deductible, Coinsurance, Copays, Prescription Drugs, Medical Equipment, Dental Care, Vision Care, Hearing Care, Mental Health, Orthopedic	

<sup>\*</sup>please see plan summary for full details.

Dependent Care Flexible Spending Account 2022 Annual Limit at The City of Red Wing	\$5,000	
Dependent Care Flexible Spending Account Eligible Expenses include but are not limited to:	Daycare for children up to age 13, Adult Daycare	

<sup>\*</sup>please see plan summary for full details.

### dental insurance



## City of Red Wing Dental Plan

**In-Network** 

Basic Information	
Deductible Per Person	\$50
Deductible Per Family	\$150
Deductible Waived for Preventative	Yes
Calendar Year Maximum per Covered Person	\$1,000
Benefit Coverage	
Type A - Preventive	100%
Type B - Basic Restorative Care	80%
Type C - Major Restorative Care	50%
Type D - Orthodontia	50%
Orthodontia	
Orthodontia Lifetime Maximum	\$1,000 Per Person
Orthodontia Coverage Age	Dependent Child Only; To Age 19
Other Features	
Waiting Periods	No waiting periods
Dependent Child Coverage Age	Until age 26
*This is a summary of benefit highlights only.	See plan document for full plan details.

## vision insurance – base plan



#### **Base Vision Plan**

Basic Information			
Calendar Year Maximum	\$150		
Preventative Eye Exam	Subject to Calendar Maximum		
Lenses	Subject to Calendar Maximum		
Frames	Subject to Calendar Maximum		
Contact Lenses	Subject to Calendar Maximum		
Frequency of Services			
Exams	N/A		
Frames	N/A		
Lenses	N/A		
Contact Lenses	N/A		
Notes			
The City's Base Vision Plan is a reimbursem Please submit claims within 90 days of the d			
Network			
Name of Network	N/A		
*This is a summary of benefit highlights only. See plan document for full plan details.			

## vision insurance – buy up



### **Buy Up Vision Plan**

**In-Network** 

Basic Information		
Calendar Year Maximum	N/A	
Preventative Eye Exam	Covered in full	
Lenses	Covered in full (See lense options)	
Frames	Covered up to \$150	
Contact Lenses	Covered up to \$150	
Frequency of Services		
Exams	Once every 12 months	
Lenses	Once every 12 months	
Frames	Once every 24 months	
Contact Lenses	In lieu of eyeglass lenses	
Notes		
The City's Buy Up Vision Plan is a tradition	al vision plan with a network of vision providers.	
Network		
Name of Network	VSP Choice Network + Affiliates	
*This is a summary of benefit highlights only. See plan document for full plan details.		

## life insurance



## Employer Paid Base Life and AD&D

Basic Information		
Life Benefit Amount	Non-Exempt: \$50,000 Exempt: \$100,000	
Beneft Maximum	Non-Exempt: \$50,000 Exempt: \$100,000	
Guarantee Issue Amount	Non-Exempt: \$50,000 Exempt: \$100,000	
AD&D Benefit Maximums		
Loss of Life	Full Life Benefit	
Other Loss	Percentage of Life Benefit Depending on Type of Loss	
Other Features		
Waiver of Premium	Included	
Accelerated Benefits	Included	
Conversion	Included	
Reduction Schedule	None	

## voluntary life insurance



### **Voluntary Life and AD&D**

Basic Information	
Employee Life	\$20,000 - \$500,000; increments of \$10,000
Spousal Life	\$5,000 - \$250,000; increments of \$5,000
Dependent Child(ren) Life	\$10,000 or \$15,000
Guarantee Issue Amounts	
Employee Amount	Up to \$250,000
Spousal Amount	Up to \$50,000
Dependent Child(ren) Amount	\$15,000
Other Features	
Waiver of Premium	Included
Accelerated Benefits	Included
Conversion	Included
Portability	Included

## voluntary life insurance rates

Age (as of January 1)	Your Rate* (Per \$1,000 of Total Coverage)	Your Spouse's Rate** (Per \$1,000 of Total Coverage)
<25	\$0.07	\$0.07
25–29	\$0.08	\$0.08
30–34	\$0.10	\$0.10
35–39	\$0.11	\$0.11
40-44	\$0.14	\$0.14
45-49	\$0.23	\$0.23
50–54	\$0.39	\$0.39
55–59	\$0.63	\$0.63
60–64	\$0.77	\$0.77
65–69	\$1.33	\$1.33
70–74	\$2.08	\$2.08
75+	\$2.40	\$2.40

<sup>\*</sup>Includes a monthly AD&D rate of \$0.02 per \$1,000 of AD&D benefit.

<sup>\*\*</sup>Includes a monthly AD&D rate of \$0.02 per \$1,000 of AD&D benefit for your spouse.

## long term disability



## Employer Paid Long Term Disability

Basic Information				
Long Term Disability Insurance protects your income should you suffer a serious illness or injury and cannot work				
Benefit Percentage	60%			
Monthly Benefit Maximum	\$5,000			
Elimination Period	90 days			
Benefit Duration				
Own Occupation	36 Months			
Any Occupation	To SSNRA			
Specific Disability Provisions				
Chemical Dependency	24 Months			
Mental / Nervous	24 Months			
Recurring Disability	Included - 6 Months			

## worksite benefits Affac.



#### what are worksite benefits?

Worksite benefits offer supplemental coverage for specific conditions/situations. These policies are offered as optional purchases and provide coverage alongside traditional health insurance plans.

These benefits are only available upon initial hire or during open enrollment.

The City of Red Wing offers employees the following worksite benefits through AFLAC.

- Accident Insurance
- Cancer Insurance
- Hospitalization
- Short Term Disability

For more information on your Aflac policy options please contact your HR department or your Aflac representative:

**Eric Palmer** Eric Palmer@us.aflac.com 605-990-3522





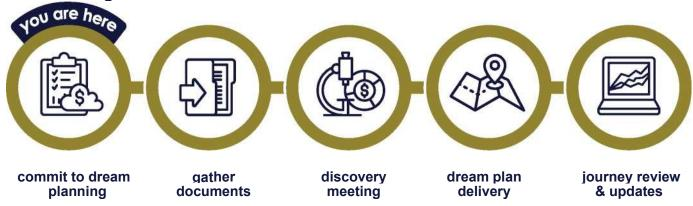
The City of Red Wing is enhancing your benefits by adding financial wellness. The first step is to look at the basics that form the foundation of your financial health. Now it's time to start to fill in the details with a free comprehensive financial plan.



## Thinking you don't need a financial plan? You may want to think again if you have any of the following questions...

- Can I withstand another market downturn prior to retirement?
- · Do I need a will and Powers of Attorney?
- · What is good debt vs bad debt?
- · How should I elect to receive my pension benefits?
- · Which health plan that you offer is right for me and my family?
- Do I use the Medical Reimbursement Flex Plan, the Health Savings Account, or both?
- Do I need extra life insurance to protect my family?
- · How much money will I need to retire comfortably and am I saving enough?
- Should I do Roth or regular 401(k) contributions?
- If I can afford to save more, should I contribute it to my 401(k) or my HSA?
- At retirement should I leave my money in the 401(k) or roll it out to an IRA?
- · When should I take my Social Security retirement benefits?

#### Here's how to get started...



#### Gather Documents - here's what we need from you:

- · Recent Paystub
- · Benefit elections
- Statement of any investment accounts other than your City of Red Wing 457 Plan
- · Pension statement if applicable
- · Home Mortgage Statement
- Details of outstanding debt statements (credit card, student loans, etc.)
- Statement of insurance policies outside of work (life insurance, disability, long-term care, Home and Auto Insurance)
- Estate Planning Documents (trust, will, power of attorney, etc.)
- Social Security Statements (not required if under the age of 50)

#### You've tracked down the documents, now what?

Call or email Nicole to schedule a Discovery Meeting:

Email: nicole.honsey@intellicents.com Phone: Nicole Honsey at 507-379-6917

#### **Discovery Meeting**

- Introduction to your intellicents CERTIFIED FINANCIAL PLANNER™
- · Get to know you personally and financially
- Discuss goals & concerns
- · Schedule meeting to present financial plan

#### **Deliver Financial "Dream Plan"**

- · Understand strength and weakness of your current financial picture
- · Review and prioritize recommended changes
- · Discuss 'what if' scenarios and the impact of your financial decisions



Investment advisory services offered through intellicents investment solutions, inc., an SEC registered investment adviser. Securities offered through Mutual Securities, Inc., Member FINRA/SIPC. Supervisory office located at 1111 Washington Ave. Ste. 115, Golden, CO 80401.